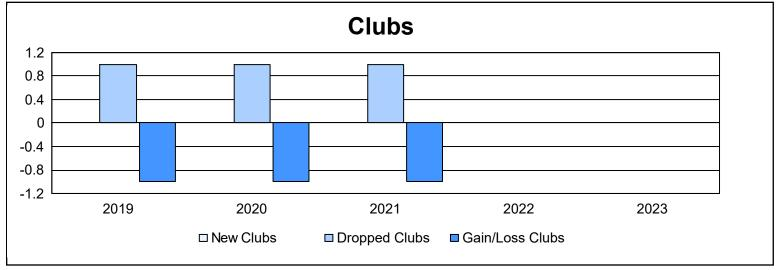
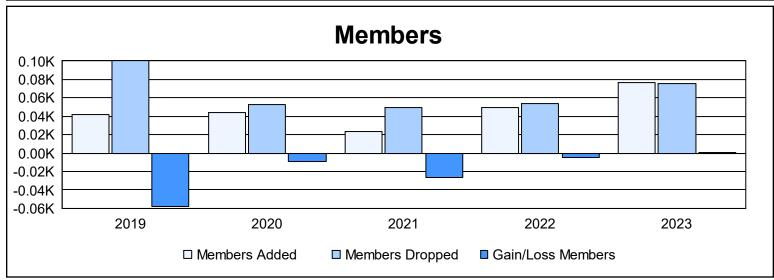
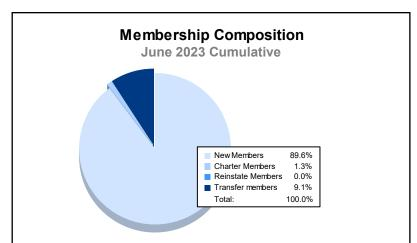
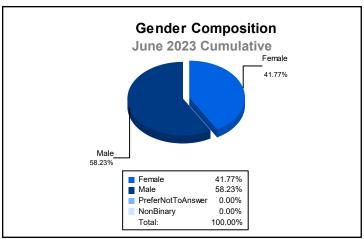
District 40 S As of June 2023 Cumulative

Year	New Clubs	Dropped Clubs	Gain/ Loss Clubs	New Members	Charter Members	Reinstate Members	Transfer Members	Total Member Added	Total Members Dropped	Gain/ Loss Members
2018-2019	0	1	-1	35	1	3	3	42	100	-58
2019-2020	0	1	-1	37	0	7	0	44	53	-9
2020-2021	0	1	-1	19	0	1	3	23	49	-26
2021-2022	0	0	0	46	0	0	3	49	54	-5
2022-2023	0	0	0	69	1	0	7	77	76	1
Average	0	1	-1	41	0	2	3	47	66	-19









MBR0065 Page 2 of 2 1/12/2024 9:43:48AM